

SPECIFICATIONS

ENGINE

High pressure common rail, electronically controlled direct injection fuel system with 3 power modes, auto-idle and auto-shutdown features. Emissions treatment includes cooled EGR, DOC and DPF.

Emissions rating	EPA Tier 4 Final/EU Stage V
Make	Yanmar
Model	4TNV86CT-PLY
Aspiration	Turbocharged
Charged air cooling	None
Cooling fan drive	Mechanical, direct
Displacement	128 in ³ (2.09 L)
Gross power	48 hp (35.5 kW) @ 2,400 rpm
Net power	46 hp (33.5 kW) @ 2,200 rpm
Peak torque	130 lbf·ft (176.6 N·m) @ 1,560 rpm
Cylinders	4-cylinder, in-line, water-cooled
Bore × Stroke	3.4 in x 3.5 in (86 mm × 90 mm)

HYDRAULIC SYSTEM

Main pump, type	Variable-displacement piston
Main pump, maximum flow	40 gpm (149.6 L/min)
Implement pressure	3,974 psi (27.4 MPa)
Auxiliary 1, one-way pressure	2,900 psi (20 MPa)
Auxiliary 1, two-way pressure	2,900 psi (20 MPa)
Auxiliary 1, maximum flow	20 gpm (75 L/min)
Auxiliary 2, two-way pressure	2,900 psi (20 MPa)
Auxiliary 2, maximum flow	10 gpm (37 L/min)
Slew circuit pressure	2,990 psi (20.6 MPa)
Travel circuit pressure	3,770 psi (26 MPa)
Pilot pump, type	Gear pump
Pilot circuit pressure	508-566 psi (3.5-3.9 MPa)
Pilot pump, maximum flow	4.0 gpm (15 L/min)

OPERATING WEIGHT

Operating weight, typical Operating weight, maximum 11,420 lb (5,180 kg) 12,676 lb (5,750 kg)

SERVICE CAPACITIES

SERVICE CAPACITIES	
Fuel tank	18 gal (70 L)
Engine oil	1.7 gal (6.3 L)
Final drive, each	0.3 gal (1.3 L)
Swing drive	0.4 gal (1.5 L)
Cooling system	3.7 gal (14 L)
Hydraulic reservoir, tank	14 gal (54 L)
Hydraulic reservoir, system	16 gal (61 L)
DEF tank	None
UNDERCARRIAGE	
Traction type, typical	Rubber belt tracks, 16 in (400 mm)
Link pitch	5.31 in (135 mm)
Track width, standard	16 in (400 mm), typical
Bottom rollers, each side	4
Top rollers, each side	1
SWING SYSTEM	
Planetary gear reduction driven by high toro Swing parking brake resets within five seco	
Swing speed	9.6 rpm
Swing torque	9,219 lbf ft (12,500 N·m)
	•
Swing torque	9,219 lbf·ft (12,500 N·m) rakes.
Swing torque DRIVE & BRAKES 2-speed axial piston motors with oil disk br	9,219 lbf·ft (12,500 N·m) rakes.
Swing torque DRIVE & BRAKES 2-speed axial piston motors with oil disk br Steering controlled by two detachable hand	9,219 lbf·ft (12,500 N·m) rakes. d levers with pedals. High: 2.6 mph (4.2 km/h)
Swing torque DRIVE & BRAKES 2-speed axial piston motors with oil disk br Steering controlled by two detachable hand Max. travel speed	9,219 lbf-ft (12,500 N·m) rakes. d levers with pedals. High: 2.6 mph (4.2 km/h) Low: 1.5 mph (2.4 km/h) 30°
Swing torque DRIVE & BRAKES 2-speed axial piston motors with oil disk br Steering controlled by two detachable hand Max. travel speed Gradeability	9,219 lbf-ft (12,500 N·m) rakes. d levers with pedals. High: 2.6 mph (4.2 km/h) Low: 1.5 mph (2.4 km/h) 30° 58%
Swing torque DRIVE & BRAKES 2-speed axial piston motors with oil disk br Steering controlled by two detachable hand Max. travel speed Gradeability Max. drawbar pull	9,219 lbf-ft (12,500 N·m) rakes. d levers with pedals. High: 2.6 mph (4.2 km/h) Low: 1.5 mph (2.4 km/h) 30° 58%
Swing torque DRIVE & BRAKES 2-speed axial piston motors with oil disk br Steering controlled by two detachable hand Max. travel speed Gradeability Max. drawbar pull ELECTRIC SYSTEM	9,219 lbf-ft (12,500 N·m) rakes. d levers with pedals. High: 2.6 mph (4.2 km/h) Low: 1.5 mph (2.4 km/h) 30° 58% 13,489 lbf (60 kN)
Swing torque DRIVE & BRAKES 2-speed axial piston motors with oil disk br Steering controlled by two detachable hand Max. travel speed Gradeability Max. drawbar pull ELECTRIC SYSTEM System voltage	9,219 lbf-ft (12,500 N·m) rakes. d levers with pedals. High: 2.6 mph (4.2 km/h) Low: 1.5 mph (2.4 km/h) 30° 58% 13,489 lbf (60 kN) 12 V
Swing torque DRIVE & BRAKES 2-speed axial piston motors with oil disk br Steering controlled by two detachable hand Max. travel speed Gradeability Max. drawbar pull ELECTRIC SYSTEM System voltage Battery	9,219 lbf-ft (12,500 N·m) rakes. d levers with pedals. High: 2.6 mph (4.2 km/h) Low: 1.5 mph (2.4 km/h) 30° 58% 13,489 lbf (60 kN) 12 V 1 x 12 V
Swing torque DRIVE & BRAKES 2-speed axial piston motors with oil disk br Steering controlled by two detachable hand Max. travel speed Gradeability Max. drawbar pull ELECTRIC SYSTEM System voltage Battery Alternator	9,219 lbf-ft (12,500 N·m) rakes. d levers with pedals. High: 2.6 mph (4.2 km/h) Low: 1.5 mph (2.4 km/h) 30° 58% 13,489 lbf (60 kN) 12 V 1 x 12 V 1 2 V-80 A 3.1 hp (2.3 kW)
Swing torque DRIVE & BRAKES 2-speed axial piston motors with oil disk br Steering controlled by two detachable hand Max. travel speed Gradeability Max. drawbar pull ELECTRIC SYSTEM System voltage Battery Alternator Starter motor	9,219 lbf-ft (12,500 N·m) rakes. d levers with pedals. High: 2.6 mph (4.2 km/h) Low: 1.5 mph (2.4 km/h) 30° 58% 13,489 lbf (60 kN) 12 V 1 x 12 V 1 2 V-80 A 3.1 hp (2.3 kW)

SPECIFICATIONS

A: Load radius B: Load point height

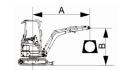
C: Lifting capacity

Cf: Rating over front

Cs: Rating over side



Conditions: Boom length: 8 ft 10 in (2,700 mm) Arm length: 4 ft 9 in (1,450 mm) Counterweight: 639 lb (290 kg) Shoes: 16 in (400 mm), rubber belt Bucket: 0.18 yd³ (0.14 m³)



1. *Indicates the load is limited by hydraulic capacity rather than the tipping capacity. 2. The below loads are in compliance with the ISO 10567 lift capacity rating standard and do not exceed 87% of the hydraulic lifting capacity or 75% of the tipping load. 3. Rating at bucket lift point.

Blade down

Blade up

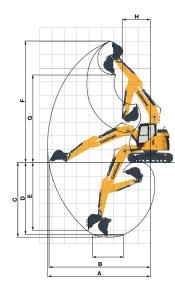
90	51	Fz	TS

A Reach: f	ft (m)									
B: Height	Weight 6.6 ft (2 m)		10 ft (3 m)		13 ft (4 m)		MAX REACH			
ft (m)		Cf	Cs	Cf	Cs	Cf	Cs	Cf	Cs	Distance
10 ft 3 m	lb kg					3,093 1,406	2,037 926	3,159 1,436	1,927 876	13 ft 8 in 4.15 m
6.6 ft 2 m	lb kg			3,577 1,626	2,983 1,356	3,247 1,476	2,015 916	3,181 1,446	1,597 726	15 ft 7 in 4.75 m
3.3 ft 1 m	lb kg			5,183 2,356	2,736 1,256	3,775 1,716	1,494 886	3,049 1,386	1,498 676	16 ft 5 in 5.0 m
Ground Level	lb kg			6,459 2,936	2,609 1,186	4,303 1,956	1,861 846	3,379 1,536	1,465 666	16 ft 5 in 5.0 m
-3.3 ft -1 m	lb kg	5,051 2,296	4,545 2,066	6,591 2,996	2,565 1,166	4,457 2,026	1,839 836	3,511 1,596	1,531 696	15 ft 7 in 4.75 m

9051Fzts


A Reach: ft (m) 13 ft (4 m) MAX REACH Weight 6.6 ft (2 m) 10 ft (3 m) B: Height ft (m) Cf Cs Cf Cs Cf Cs Cf Cs Distance 10 ft lb 2,037 1,927 2,785 2,653 13 ft 8 in 1,266 926 1,206 876 3 m 4.15 m kg 6.6 ft lb 3,577 2,983 2,763 2,015 2,191 1,597 15 ft 7 in 1,356 1,256 916 996 726 2 m 1,626 4.75 m kg 3.3 ft lb 3,973 2,763 2,697 1,949 2,015 1,487 16 ft 5 in 1,806 1,256 1,226 886 916 676 5.0 m 1 m kg Ground 3,797 1,726 2,609 2,609 1,861 1,993 1,465 16 ft 5 in lb 1,186 1,186 846 906 666 Level 5.0 m kg lb 5,051 2,296 4,545 2,066 3,731 1,696 2,565 1,166 2,565 1,166 1,839 836 2,103 956 1,531 696 15 ft 7 in -3.3 ft 4.75 m -1 m kg

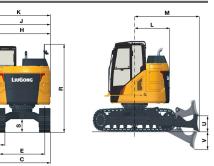
SPECIFICATIONS



	WORKING RANGES			
	Description	Short Arm		
	Boom	8 ft 10 in (2,700 mm)		
	Arm options	4 ft 9 in (1,450 mm)		
А	Max. digging reach	19 ft 4 in (5,905 mm)		
В	Max. digging reach at ground level	18 ft 11 in (5,765 mm)		
С	Max. digging depth	11 ft 5 in (3,480 mm)		
D	Max. digging depth 8 ft (2.4 m) level floor	8 ft 2 in (2,484 mm)		
Е	Max. vertical wall digging depth	8 ft 3 in (2,510 mm)		
F	Max. digging height	17 ft 10 in (5,425mm)		
G	Max. dumping height	12 ft 9 in (3,880 mm)		
Н	Min. swing radius	8 ft 7 in (2,624 mm)		
	Arm digging force (ISO)	5,620 lbf (25 kN)		
	Bucket digging force (ISO)	8,318 lbf (37 kN)		
	Bucket capacity*	0.18 yd ³ (0.14 m ³)		
	Bucket tip radius*	33 in (850 mm)		
	Bucket width*	24 in (600 mm)		
	* Factory standard			

DEALER INFORMATION HERE





	DIMENSIONS	
	Description	Short Arm
	Boom	8 ft 10 in (2,700 mm)
	Arm options	4 ft 9 in (1,450 mm)
А	Shipping length	18 ft 6 in (5,650 mm)
В	Shipping height top of boom	8 ft 5 in (2,570 mm)
С	Undercarriage width, standard	6 ft 5 in (1,960 mm)
D	Shipping length on ground	15 ft 5 in (4,690 mm)
Е	Track gauge, standard	5 ft 1 in (1,560 mm)
F	Length to center of rollers	6 ft 6 in (1,990 mm)
G	Track length	8 ft 3 in (2,522 mm)
Н	Overall width of upper structure	6 ft 3 in (1,904 mm)
J	Overall width including handrail	6 ft 6 in (1,979 mm)
Κ	Overall width including cab rearview mirror	8 ft 3 in (2,504 mm)
L	Tail swing radius	3 ft 2 in (965 mm)
Μ	Distance of swing center to blade	6 ft 9 in (2,060 mm)
Ν	Counterweight ground clearance	2 ft 2 in (651 mm)
Ρ	Overall height of counterweight	5 ft 4 in (1,634 mm)
Q	Overall height of cab	8 ft 8 in (2,634 mm)
R	Overall height of platform handrail	7 ft 0 in (2,134 mm)
S	Minimum ground clearance	1 ft 0 in (297 mm)
т	Track shoe width	16 in (400 mm) Rubber Belt Tracks 16 in (400 mm) Steel Shoes 24 in (600 mm) Steel Shoes 24 in (600 mm) Rubber Block Shoes
U	Blade, maximum height	1 ft 11 in (582 mm)
V	Blade, maximum depth	1 ft 7 in (489 mm)
	Blade width with 20 in (500 mm) shoes	8 ft 2 in (2,490 mm)
	Blade width with 24 in (600 mm) shoes	8 ft 6 in (2,590 mm)

LGNA-SS-9051FZTS-202302-ENG-US

Specifications and designs are subject to change without notice Machines shown may include optional equipment. LiuGong Construction Machinery N.A., LLC. T: 281-579-8882 22220 Merchants Way - Suite 100 www.liugongna.com Katy, TX 77449 USA

F: 281-579-8388