

SPECIFICATIONS

ENGINE	
Emissions rating	EPA Tier 4 Final / EU Stage V
Make	Cummins
Model	B4.5
Gross power	154 hp (115 kW) @ 2,200 rpm
Net power	142 hp (106 kW) @ 2,200 rpm
Peak torque	525 lbf·ft (712 N·m) @ 1,200 rpm
Cylinders	4
Displacement	1.18 gal (4.5 L)
Aspiration	Turbocharged & Air-to-air intercooled
TRANSMISSION	
Transmission type	Countershaft, power shift
Torque converter	Single stage, three elements
Max. travel speed, fwd	23.6 mph (38 km/h)
Max. travel speed, rev	15.9 mph (25.6 km/h)
Number of speeds, fwd	4
Number of speeds, rev	3
AXLES	
Differential front type	Limited slip
Differential rear type	Limited slip
Axle oscillation	±12°
STEERING	
Steering configuration	Articulated
Steering pressure	2,611 psi (18 Mpa)
BRAKES	
Service brake type	Wet disc brake

HYDRAULIC SYSTEM	
Main pump type	Piston
System pressure	3,771 psi (26 MPa)
Raise	4.8 s
Dump time	1.5 s
Float down time	3.1 s
Total cycle time	9.4 s
BUCKET PERFORMANCE	
Bucket capacity	2.0-5.2 yd ³ (1.5-4.0 m ³)
TIRES	
Tire size	17.5R25 L3
OPERATING WEIGHT	
Operating weight	28,053 lb (12,725 kg)
SERVICE CAPACITY	
Fuel tank	57.3 gal (217 L)
Engine oil	3 gal (11.6 L)
Cooling system	7.4 gal (28 L)
Hydraulic system	33 gal (125 L)
Transmission	10.5 gal (40 L)
Axles, each	9 gal (34 L)
DEF tank	5 gal (19 L)

_

Service brake type Service brake actuation

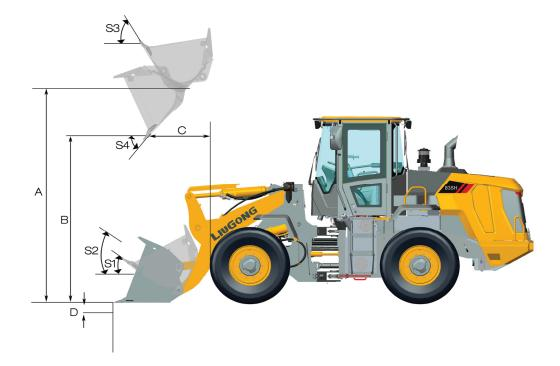
Parking brake type

Parking brake actuation

Fully hydraulic Drum

Electro-hydraulic release

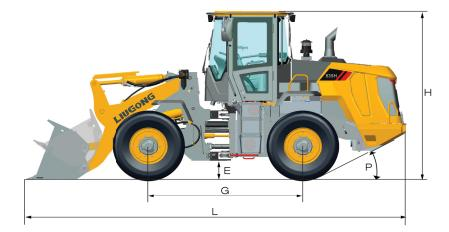
SPECIFICATIONS

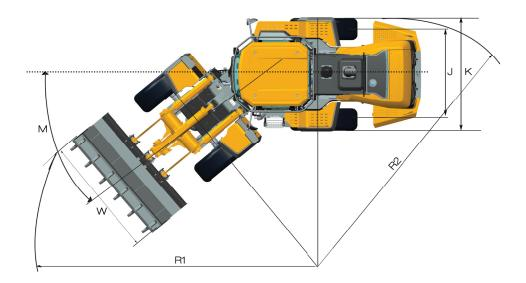


LOADER ARM PERFORMANCE WITH ATTACHMENT		
Description		
Tipping load - straight	19,522 lb (8,855 kg)	
Tipping load - full turn	16,480 lb (7,475 kg)	
Bucket breakout force	20,233 lbf (90 kN)	
A Maximum hinge pin height	12 ft 3 in (3,738 mm)	
B Dump clearence at full height discharge	8 ft 9 in (2,680 mm)	
C Dump reach at full height discharge	3 ft 10 in (1,168 mm)	
D Max. digging depth, bucket level	2.3 in (60 mm)	
S ₁ Bucket rollback at ground level	42°	
S ₂ Bucket rollback at carry	49°	
S ₃ Bucket rollback at max. height	56°	
S ₄ Max. dump angle at full height	45°	

SPECIFICATIONS

EXCLUSIVELY FOR DEALER





1 ft 4 in (400 mm)
9 ft 7 in (2,940 mm)
11 ft 1 in (3,370 mm)
6 ft 3 in (1,910 mm)
7 ft 9 in (2,355 mm)
24 ft 1 in (7,347 mm)
40°
31°
19 ft 1 in (5,807 mm)
17 ft 5 in (5,313 mm)
8 ft 1 in (2,460 mm)

LGNA-SS-835HV-202207-ENG-US

Specifications and designs are subject to change without notice. Machines shown may include optional equipment. LiuGong Construction Machinery N.A., LLC. 22220 Merchants Way - Suite 100 Katy, TX 77449 USA

T: 281-579-8882 F: 281-579-8388 www.liugongna.com