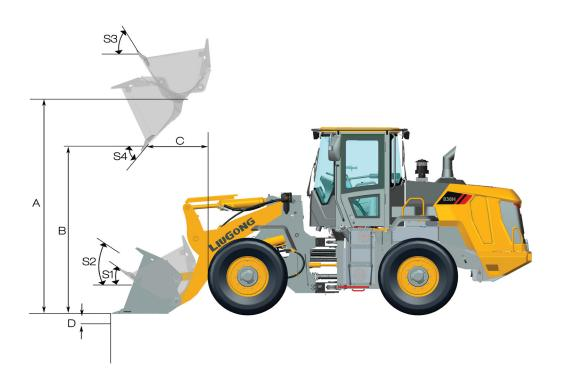


SPECIFICATIONS

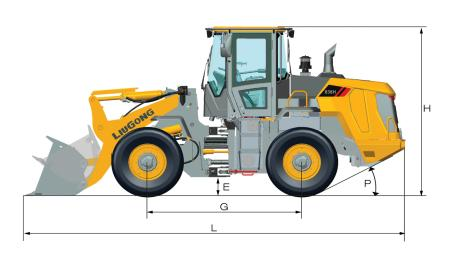
ENGINE	
Emissions rating	EPA Tier 4 Final / EU Stage V
Make	Cummins
Model	B4.5
Gross power	154 hp (115 kW) @ 2,200 rpm
Net power	142 hp (106 kW) @ 2,200 rpm
Peak torque	525 lbf·ft (712 N·m) @ 1,200 rpm
Cylinders	4
Displacement	1.18 gal (4.5 L)
Aspiration	Turbocharged & Air-to-air intercooled
TRANSMISSION	
Transmission type	Countershaft, power shift
Torque converter	Single stage, three elements
Max. travel speed, fwd	24.9 mph (40 km/h)
Max. travel speed, rev	17 mph (27.3 km/h)
Number of speeds, fwd	4
Number of speeds, rev	3
AXLES	
Differential front type	Limited slip
Differential rear type	Limited slip
Axle oscillation	±12°
STEERING	
Steering configuration	Articulated
Steering pressure	2,611 psi (18 Mpa)
BRAKES	
Service brake type	Wet disc brake
Service brake actuation	Fully hydraulic
Parking brake type	Drum
Parking brake actuation	Electro-hydraulic release

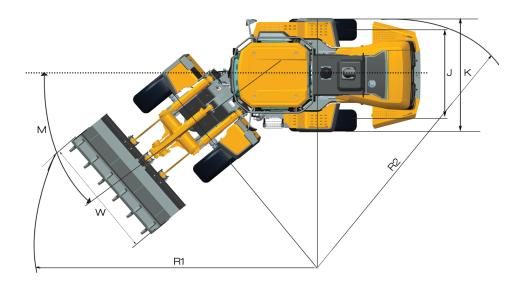
HYDRAULIC SYSTEM	
Main pump type	Piston
System pressure	3,771 psi (26 MPa)
Raise	4.8 s
Dump time	1.5 s
Float down time	3.1 s
Total cycle time	9.4 s
BUCKET PERFORMANCE	
Bucket capacity	2.35-5.2 yd³ (1.8-4.0 m³)
TIRES	
Tire size	20.5R25 L3
OPERATING WEIGHT	
Operating weight	29,033 lb (13,169 kg)
SERVICE CAPACITY	
Fuel tank	57.3 gal (217 L)
Engine oil	3 gal (11.6 L)
Cooling system	7.4 gal (28 L)
Hydraulic system	33 gal (125 L)
Transmission	10.5 gal (40 L)
Axles, each	9 gal (34 L)
DEF tank	5 gal (19 L)

SPECIFICATIONS



LOADER ARM PERFORMANCE WITH ATTACHMENT		
Description		
Tipping load - straight	19,610 lb (8,895 kg)	
Tipping load - full turn	16,552 lb (7,508 kg)	
Bucket breakout force	17,985 lbf (80 kN)	
A Maximum hinge pin height	12 ft 5 in (3,788 mm)	
B Dump clearence at full height discharge	9 ft 4 in (2,850 mm)	
C Dump reach at full height discharge	4 ft 1 in (1,250 mm)	
D Max. digging depth, bucket level	0.8 in (20 mm)	
S ₁ Bucket rollback at ground level	42°	
S ₂ Bucket rollback at carry	49°	
S ₃ Bucket rollback at max. height	56°	
S ₄ Max. dump angle at full height	45°	





DIMENSIONS		
Description		
E Ground clearance	1 ft 6 in (450 mm)	
G Wheelbase	9 ft 7 in (2,940 mm)	
H Cab height	11 ft 2 in (3,420 mm)	
J Wheel tread	6 ft 1 in (1,850 mm)	
K Width over tires	7 ft 10 in (2,370 mm)	
L Length with bucket down	24 ft 10 in (7,570 mm)	
M Turn angle, either side	40°	
P Rear angle of departure	31°	
R ₄ Turning radius, bucket carry	19 ft 1 in (5,807 mm)	
R ₂ Turning radius, outside of tire	17 ft 6 in (5,320 mm)	
W Width over bucket	8 ft 1 in (2,460 mm)	